

Research Article

Comparative Analgesic Activity of Selected Medicinal Plants from Pakistan

Huma Shareef^{1*}, Sadaf Naeem², and Erum Zaheer³

¹Department of Pharmacognosy, Institute of Pharmaceutical Sciences,
Jinnah Sindh Medical University, Karachi

²Department of Pharmacy, Institute of Pharmaceutical Sciences,
Jinnah Sindh Medical University, Karachi

³Department of Pharmaceutical chemistry, Institute of Pharmaceutical Sciences,
Jinnah Sindh Medical University, Karachi

Abstract: Pain is a natural self-protective system which is always unpleasant both mentally and physically with probable tissue harm. Analgesics are the medicinal agents which relief the pain without losing consciousness. Medicinal plants are being widely used all over the world for human healthy life form. We selected ten Pakistani plants which play an important role as traditional medicine in the prevention and management of acute and chronic diseases. All plants were extracted with ethanol and have been investigated for analgesic effects using hotplate and writhing reflex tests in rats. Phytochemical screening revealed the presence of polyphenols, saponins, sugar, flavonoids, and alkaloid. In our research, the analgesic effect of selected medicinal plants shows significant effect like standard aspirin and diclophenic. The intake of these aforementioned phytochemical flavonoids and polyphenols are considered to be responsible for pain management because they may contain many powerful antioxidant and free radical scavenging capabilities which are the backbone of other bioactivities such as anti-inflammatory action, anticancer, anti-aging, and protective action for cardiovascular diseases, diabetes mellitus, obesity and neurodegenerative disorders. In future, these plants may be utilized as a health benefit in view of their potential research in the prevention and management of pain.

Keywords: Analgesics, Medicinal plants, Non-steroidal anti-inflammatory (NSAIDs), Pain, Phytochemicals, Side effects.

1. INTRODUCTION

1.1. Pain & its Types

Pain is described as a condition of discomfort and anxiety. It is an indication of some trauma, injury, diseased state or even emotional misery. Pain is a vital feature of the body's defense mechanisms & it provides an urgent warning to transmit instructions to the motor neurons of the central nervous system to reduce and prevent further physical damage. Pain functionally is of two broad types' i.e. acute pain and chronic pain. Acute pain is for the short span of time and its causes are easily recognizable. It is alertness to a sudden damage to a tissue or any

disease. It is quite rapid and sharp immediately followed by throbbing pain. Chronic pain is the pain which persist for far longer duration than the acute pain. Chronic pain can be mild or severe, continuous or intermittent and is usually difficult to subside than acute pain. Pain can also be divided into different groups on the basis of its source as well as associated neurons such as somatic pain, referred pain, visceral pain, neuropathic pain, cutaneous pain, phantom pain and central pain [1]. Pain is an immense problem as evaluations indicate that 20% of adults experience pain globally and further 10% are diagnosed every year which suffer chronic pain. Pain is considered as a medical problem but is given less attention by the stake

Received: February 2019; Accepted: September 2019

^{*} Corresponding Author: Huma Shareef; huma.phr77@gmail.com: huma.shareef@jsmu.edu.pk

holders of public health. Pain is not having same prevalence in all countries although it can affect all populations. Pain is an unpleasant experience which can be faced by people of any sex, age group, race and geographical region. It can be recurrent, acute, chronic or combination of all.

1.2. Causes & Consequences

Major causes of pain are spinal injuries, arthritis (Rheumatoid and osteo both), different types of cancers and postoperative conditions. Several consequences of pain have also been identified which are troublesome such as disturbed concentration, inability to perform any physical tasks, anxiety and depressed personality, disturbed social behavior and suicidal views Fig. 1 [2] shows some typical causes & consequences of chronic pain. Pain has gained great level of impact among general public because of its high rate of occurrence. Pain is a multifaceted experience which is complicated to determine and quantify. About 10% of the total world's population is a victim of chronic pain that means 60 million people around the globe [3-8]. Prevalence of chronic pain in different countries is shown in Fig. 2. The burden of pain can be realized by assessing its level of severity as well as

disabilities accompanied with pain. It is, therefore, justified to regard pain as public health priority as it is linked with social and economic aspects of life [9-10].

1.3. Pain Etiology

Pain receptors called nociceptors have free nerve endings. As soon as they are stimulated by chemical, thermal and mechanical means, they send impulses to central nervous system through sensory neurons and perception of pain is being occurred **Fig. 3** [11] shows various steps in the perception of pains. A large number of somatic and visceral pain receptors are activated by various stimulants and inflammatory mediators like bradykinin, prostaglandins, leukotrienes, serotonin, histamine, glutamate, substance p, nervous growth factor (NGF), adenosine and adenosine phosphate capsaicin and free radicals [12-15].

1.4. Analgesia

Analgesia means removal of pain without the loss of consciousness. Generally the condition of pain is treated with several over the counter (OTC) analgesic drugs. These are extensively researched

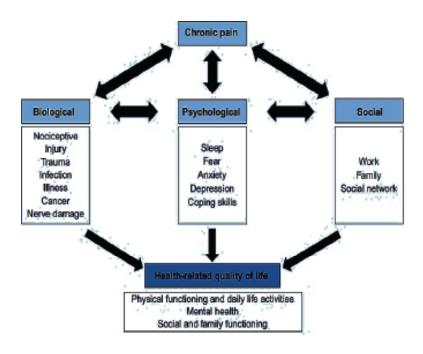


Fig. 1. Causes and Consequences of Chronic pain

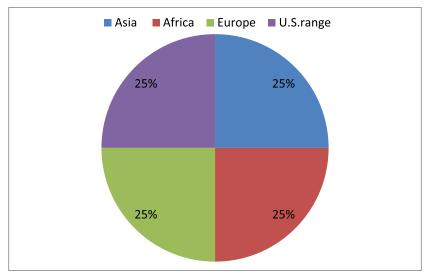


Fig. 2. Epidemiology of pain around the Globe in primary care setting

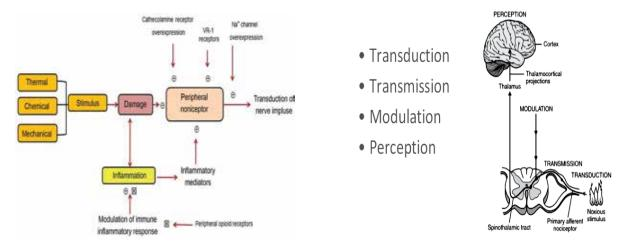


Fig. 3. Steps in perception of pain

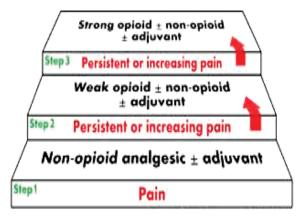


Fig. 4. WHO Treatment Ladder of pain

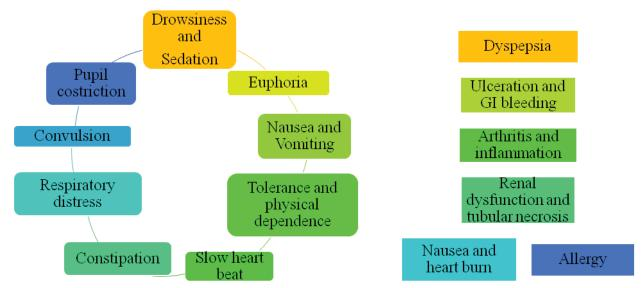


Fig. 5. Common side effects of Opioid analgesics

Fig. 6. Common side effects of NSAIDs

but are bound to have several side effects. Approximately 70% of the western population is habitually using analgesics to diminish headache, to treat dysphoric states of mood, to reduce sleep disturbances and for other pains and illnesses. **Fig.4** shows the WHO pain ladder which starts with common OTC drugs at lower levels and reaches to strong opioids at higher levels [16]. However, long term or excessive use of analgesics is considered as abuse [17].

1.4.1. Side Effects of Synthetic Analgesics

Any injury or trauma leads to pain accompanied with swelling, burning sensation and erythema. Opoids and Non-steroidal anti-inflammatory drug (NSAIDs) are the drugs of choice to subside pain in joint and spine associated pains. They are known to have many undesirable side effects. **Fig. 5 and 6** represent the common side effects of opioids and NSAIDs analgesic [18-19].

1.4.2. Medicinal Plants as Analgesics

Natural resources specifically plants are continuing their role in drug development, in order to discover the safe, effective, and reasonable treatment for the rising spectrum of human ailments. People experiencing different types of disorders and related pains desire to find drugs with lesser side effects [20]. Various medicinal plants have been advised for prevention and cure of certain pain related conditions. Drugs of herbal origin have received considerable attention of researchers because of

possessing low or no side effects [21-22].

Therefore, ten Pakistani medicinal plants have been selected for their phytochemical screening and analgesic activities by tail flick and writhing reflex method. Their name, family, parts used and tradition uses are summarized in **Table 1** [23-33].

2. MATERIALS AND METHODS

2.1 Collection of plants

The rhizome, fruits and seeds of plants were procured from local market of Karachi, Pakistan. Leaves of plants were collected from the garden of University of Karachi. The identification of leaves of plant species was done by Botany department of University of Karachi, Pakistan.

2.2 Extraction

For extraction, leaves stem, and fruits of the selected plants were cut into thin slices and dried at room temperature. The dry plant materials were ground into powder and percolated in ethanol (Merck, Germany) in a separate container for one week at room temperature. The ethanol extract was evaporated via rotary evaporator at 40°C under reduced pressure.

 Table 1. Selected Pakistani Medicinal Plants

| S. No. | Botanical name & parts used | Family | Chemical Constituents | Acute and chronic cough, common cold, fever, allergic rhinitis, sinusitis, acute chronic bronchitis, respiratory troubles, pain, headache, backache | |
|-----------|---|---------------|--|---|--|
| 1. | Zingebar officinale Roscoe. Rhizhom | Zingiberaceae | sesquiterpenoids, with (-)-zingiberene, Sesquiterpene Lactones, carbohydrates, lipids, terpenes, and phenolic compound including gingerol, paradols, and shogaol | | |
| 2. | Cllistemon viminalis L.Seeds | Myrtaceae | Phenolics, triterpenoids, flavonoids, saponins, steroids, alkaloids, tannin, carbohydrates, amino acids and proteins compounds | Gastroenteritis, diarrhea and skir infections | |
| 3. | Citrullus lanatus Fruit | Cucurbitaceae | Alkaloids, Amino acids, Saponins , Flavonoids, Glycosides , Steroids, Oils Tannins, Carbohydrates, Proteins and phenolics | diuretic and tonic. used in the treatment of the urinary passages, a good vermifuge and has hypotensive action. | |
| 4. | Trachyspermum ammi L.Seeds | Apiaceae | Carotenoids, Lutein and Zeaxanthin, p-cymene, γ -terpinene, α -pinene, β -pinene and α -terpinene | Paralysis, weakness of limbs, chest pain, liver disease, hiccups, kidney, spleen problem carminative, diuretic and decreases the pain, in the acute phase of common cold or migraine | |
| 5. | Adansonia digitata L. Leaves | Malvaceae | Terpenoids, alkaloids, Flavonoids, Glycosides, Sterols, vitamins, Amino acids, minerals, carbohydrates, phenols, and lipids | Malaria, tuberculosis, fever, microbial infections, diarrhoea, anaemia, dysentery, toothache, immune stimulant | |
| 6. | Murraya paniculata L. Leaves | Rutaceae | Alkaloids, prenylatedcoumarins, polymethoxyflavones and flavonoids, sesquiterpenes (l- cadinene), a sesquiterpene alcohol and methyl anthranilate | Stimulant, Astringent, diarrhoea, dysentery, management of pain and inflammatory conditions. Diseases of teeth and gum, useful against rheumatism, useful against rheumatism, coughs and hysteria | |
| 7 | Holoptelea integrifolia (Roxb.) Planch Leaves | Ulmaceae | Terpenoids, sterols, saponins, tannins, proteins, flavonoids, phenols, cardiac glycosides, coumarins, quinines carbohydrates, and alkaloid | inflammation, gastritis, dyspepsia, colic, intestinal worms, vomiting, wound healing leprosy, diabetes, hemorrhoids, dysmenorrhea, and rheumatism | |
| 8 | Nepeta adenophyta Hedge Leaves | Lamiaceae | Diterpenes, sesquiterpenes, and triterpenes, flavonoids | Abdominal pain, kidney pain, menstrual pain, and headache and also to control bleeding disorders | |
| 9 | Hibiscus schizopetalus (Mast.) Hook Flower / leaves | Malvaceae | Alkaloids, steroids, anthocyanin and triterpenoids | Cold, Cough and to reduce fever analgesic and antipyretic diabetes, menstrual disorder and piles | |
| 10 | Sesamum indicum L. seeds | Pedaliaceae | 50-60% oil, 18-25% protein, 13.5% carbohydrate and 5% ash | Anti oxidative, anticancer, anti hypersensitive and anti immunoregulatory actions | |

2.3 Preliminary Phytochemical Screening

The presence of secondary metabolites including polyphenols, alkaloids, saponins, sugar and flavonoids was analyzed in the following procedures described by Shareef et al., 2010 [34].

2.3.1 Analgesic Screening

2.3.1.1 Hot plate Test

Rats weighing 100-120 g of both sexes were taken for the mentioned study. The Ethanolic extracts (200-400 mg/kg) of the all extracts were administered to rats, which were divided in 13 groups (n=6 in a group). Aspirin and Diclofenac Sodium (5 mg/kg) were selected as reference drugs. Hot plate technique was employed and reactions were assessed one hour before treatment (control) and at different time interval treatment. The rats were placed on a Techno hot plate maintained at 56°C, and the time between placement of the rat on the platform and shaking or licking of the paws or jumping was recorded as the hot plate latency. Rats, which showed a pre-treatment time of greater than 15 seconds in hot plate test, were not included in the study. The pre- treatment time must not exceed 25 seconds in the test. To overcome chances of tissue damage it was ensured that [35] the percentage protection against thermal stimuli was calculated as follows:

% Thermal stimuli latency = [(Treatment – Control) /Control] x100

2.3.1.2 Acetic acid induced writhing response
The rats of either sex, weighing 180-200 g were

selected for the study. The Ethanolic extracts (200 -400 mg/kg) of the plant extracts were administered to rats, which were divided in 13 groups (n=6 in a group). Aspirin and Diclofenac Sodium (5 mg/kg) were used as reference drugs. The rats were treated with extracts of medicinal plants and reference drugs daily for a week. After 30 minutes of the final administration 0.6% acetic acid (0.1 ml/10 g) was injected intra peritoneal. After administration of acetic acid, the number of writhes was evaluated continuously for 20 minutes, by placing rats in transparent boxes. The control group only received saline. The number of writhes of the test group rats was compared with number of writhes of the control group and inhibition rate was determined as follows [35]:

% Percent inhibition of writhes= [(Control mean - Test mean)/Control mean] ×100

2.4 Statistical Analysis

The results were presented as mean \pm SEM and calculate their percentages. One way Analysis of Variance (ANOVA) was used to considered the values of p <0.05 statistically significant.

3. RESULTS & DISCUSSION

Natural resources specifically plants are continuing their role in drug development, in order to discover the safe, effective, and reasonable treatment for the rising spectrum of human ailments. People experiencing different types of disorders and related pains desire to find drugs with lesser side effects [36]. Various medicinal plants have been

Table 2. Preliminary phytochemical analysis of selected medicinal plant species

| S.No. | Plants name | Polyphenols | Reducing sugar | Saponins | Flavonoids | Alkaloids |
|-------|-------------------------|-------------|----------------|----------|------------|-----------|
| 1 | Zingebar officinale | + | + | + | + | + |
| 2 | Cllistemon viminalis | + | - | + | + | - |
| 3 | Citrullus lanatus | + | - | - | + | + |
| 4 | Trachyspermum ammi | + | + | + | + | + |
| 6 | Adansonia digitata | - | + | - | + | - |
| 7 | Murraya paniculata | - | + | + | + | + |
| 8 | Holoptelea integrifolia | + | + | + | + | + |
| 9 | Nepeta adenophyta | + | + | - | + | - |
| 10 | Sesamum indicum | + | + | + | + | + |

^{(+):} Presence (-): Absence

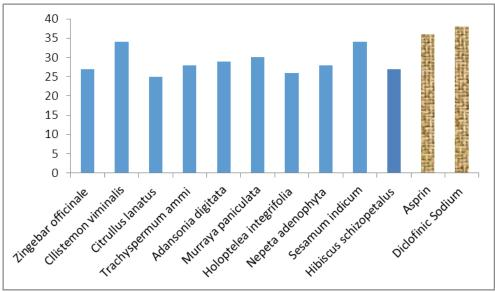


Fig. 7. % inhibition Writhing effect of medicinal plants

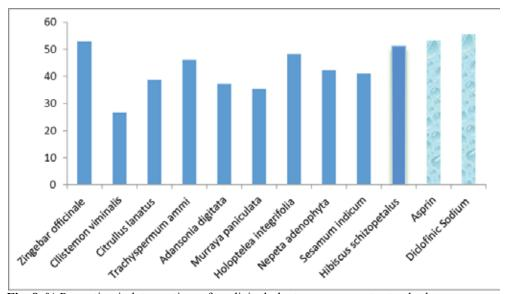


Fig. 8. % Protection in latency time of medicinal plants as compare to standards

advised for prevention and cure of pain and its related conditions because of possessing low or no side effects.

In the current research, we collected 10 Pakistani medicinal plants and performed their preliminary phytochemistry (**Table 2**) and analgesic activity by hot plate and writhing reflex methods. All selected Pakistani medicinal plants have showed dose dependent significant analgesic activity in both tests (**Fig. 7 & 8**). As in writhing reflex test, the number of writhes was decreased after administration of all selected plants. Moreover, in hot plate test, the

pain latency time was significantly increased in *Callistemon viminalis*, *Citrulus lanatus*, *Zigebar officinale* extracts. Hot plate method is used generally for centrally acting analgesic [37], while peripherally acting drugs are ineffective in these tests but sensitive to acetic acid induced writhing test. It was observed that all of the medicinal plants significantly (P < 0.05) reduced the abdominal contractions induced by acetic acid even after 30 min of administration. Similarly, in the hot plat tests all of the plant extracts showed significant effect up to 120 minutes just as standard aspirin and diclofenic sodium drug.

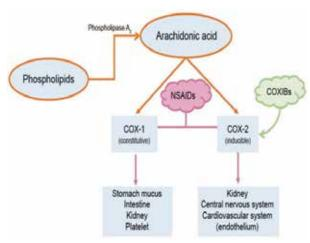


Fig. 9. Mechanism of action of NSAIDs

We found different phytochemicals such as flavonoids, phenols, alkaloids, tannins and saponins in all medicinal plants extracts. Six medicinal plants gave positive test for alkaloids as alkaloids basically affects the central nervous system, reduces pain perception and produces good analgesic activity in all the different models of analgesia as reported by different scientist [38-39]. Furthermore, the presence of flavonoids occurred in eight plant extracts. Flavonoids have analgesic activity that prevents oxidative cell stress [40-41]. Seven plants showed positive test against phenols. Phenols are bioactive polyphenols because these may also be helpful in prevention of oxidative stress diseases including cardiovascular disorder, cancer etc. and also used as antioxidant and analgesic [42-43]. Plant provides various promising medicinal agents as their phytochemical components, which may use to prevent various diseases. Flavonoid, poly phenols, saponins, alkaloids, terpenoids etc. are important phytochemical constituents that are used as antioxidant and work as analgesics and anti-inflammatory agents etc. These phytochemical constituents may play important role also in the formation of crude drugs that contribute for development of new drugs at pharmaceutical industries to cure pain and its complications.

Non-steroidal anti-inflammatory (NSAIDs) drugs are first choice of drugs for treatment of pain and inflammatory conditions (**Fig. 9**). Reported side effects of NSAIDs such as gastrointestinal bleeding and declined function of the immune system has shifted the attention of researchers to alternative

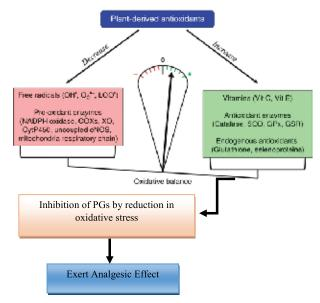


Fig. 10. oxidative balance of Analgesic from plants

pharmacotherapies which are rich in antioxidant agents [44-46]. The bioactive components such as phenolic compounds, flavonoids, saponins, and alkaloids of plants possess multiple therapeutic activities such as antioxidant, anti-inflammatory, antimicrobial and anticancer activities [47-48]. The mechanism followed for the analgesic activities via free radical scavenging or inhibition of major anti-inflammatory enzymes like cyclo-oxygenases (COX) and lipoxygenases (LOX) enzymes are shown in Fig. 10 [49-50]. Moreover, the possible antioxidant involved mechanisms is the major connection for their analgesic effects and our current findings demonstrated scientific rationale for the folk use of these selected medicinal plants as analgesic via antioxidant potential.

4. CONCLUSION

Pain is a neglected health issue affecting millions of people globally. Incidence of pain has been increased due to certain life threatening and degenerative disorders, such as Cancer, Arthritis, and Diabetes, or due to tissue damage. Chronic Pain could be a result of the imbalance between reactive oxygen species and naturally producing antioxidant supplementation is prescribed treatment. In conclusion, all the medicinal plant extracts demonstrated presence of different phyto chemicals and exhibited significant analgesic activity by writhing reflex and hot plate test.

Analgesic activity may be linked with their antioxidant potential due to the presence of phenols and flavonoidal contents that boost physiological defense mechanism by decreasing free radicals and oxidative markers during injury through inhibition of prostaglandin pathway. However, more work is required in the isolation and characterization of the bioactive compound(s) and determination of Reactive Oxygen Species (ROS), Inducible Nitric Oxide (iNOS) and glutathione levels to determine the exact antioxidant mechanism.

5. REFERENCES

- Emanuel, L. L., C. F. Von Gunten & F. D. Ferris. Module 4 Pain Management. The Education for Physicians on End-of-life Care Curriculum (EPEC), p.1-37 (1999).
- Goldberg, D. S. & S. J. McGee. Pain as a global public health priority. *BMC Public Health* 11: 770 (2011).
- International Association for the Study
 of Pain Unrelieved pain is a major global
 healthcare problem 2012 Available from:
 http://www.iasp:pain.org/AM/Template.
 cfm?Section=Home&Template=/CM/
 ContentDisplay.cfm&ContentID=2908 (accessed
 25 July 2013).
- Nasser, S. C., J.G. Nassif & A. H. Saad. Physicians' Attitudes to Clinical Pain Management and Education: Survey from a Middle Eastern Country. Pain research and management. 2016: 1-9 (2016).
- Gureje, O., M. Von Korff, G. E. Simon & R. Gater, Persistent pain and well-being: a World Health Organization study in primary care. *Jama* 280(2): 147-51(1998).
- 6. Harstall, C. & M. Ospina. How prevalent is chronic pain. *Pain Clinical Updates* 11(2): 1-4 (2003).
- Reid, K. J., J. Harker, M. M. Bala, C. Truyers, E. Kellen, G. E. Bekkering & J. Kleijnen. Epidemiology of chronic non-cancer pain in Europe: narrative review of prevalence, pain treatments and pain impact. *Current Medical Research and Opinion* 27(2): 449-62 (2011).
- Breivik, H., B. Collett, V. Ventafridda, R. Cohen & D. Gallacher Survey of chronic pain in Europe: prevalence, impact on daily life, and treatment. *European journal of pain* 10(4): 287-333 (2006).
- 9. Foley, K. M. How well is cancer pain treated? *Palliative medicine* 25(5): 398-401(2011).
- 10. Jackson, T., S. Thomas, V. Stabile, X. Han, M.

- Shotwell & K. Mc Queen, Prevalence of chronic pain in low-income and middle income countries: A systematic review and meta-analysis. *The Lancet Burden of surgical diseases*, 385 (Special issue, S10) (2015).
- 11. Bear, M. F., B. W. Connors & M. Paradiso. Neuroscience: Exploring the Brain. Lippincott Williams & Wilkins. Baltimore, MD, p. 411 (2006).
- 12. Sommer, C. Serotonin in pain and analgesia: actions in the periphery. *Molecular Neurobiology* 30(2):117-25 (2004).
- 13. Shu, X. Q. & L. M. Mendell, Neurotrophins and hyperalgesia. *Proceedings of the National Academy of Sciences* 96(14): 7693-6 (1999).
- Chuang, H. H., E. D. Prescott, H. Kong, S. Shields, S. E. Jordt, A. I. Basbaum, M. V. Chao & D. Julius, Bradykinin and nerve growth factor release the capsaicin receptor from Ptd Ins (4,5) P2-mediated inhibition. *Nature* 411(6840): 957-62 (2001).
- 15. Denk, F., D. L. Bennett & S. B. Mc Mahon. Nerve growth factor and pain mechanism. *Annual Review of Neurosciences* 40: 307-325 (2017).
- World Health Organization. Cancer pain relief and palliative care: report of a WHO expert committee [meeting held in Geneva from 3 to 10 July 1989]
- 17. Abbott, F. V. & M. I. Fraser. Use and abuse of overthe counter analgesic agents. *Journal of Psychiatry and Neuroscience* 23(1): 13-34(1998).
- Baradaran, A., Y. Madihi, A. Merrikhi, M. Rafieian Kopaei & H. Nasri. Serum lipoprotein (a) in diabetic patients with various renal functions not yet on dialysis. *Pakistan Journal of Medical Sciences* 29(1): 354-357(2013).
- 19. Bonica, J. J. The need of taxonomy, *Pain* 6(3): 247-248(1979).
- 20. Rafieian-Kopaei, M. Medicinal plants and the human needs. *Journal of Biology* 35: 635-9(2011).
- Sewell, R. D. & M. Rafieian-Kopaei. The history and ups and downs of herbal medicine usage. *Journal of Herbal Medicine Pharmacology* 3(1): 1-3(2014).
- Nasri, H. & H. Shirzad. Toxicity and safety of medicinal plants. *Journal of Herbal Medicine Pharmacology* 2(2): 21-2 (2013).
- 23. Fazal-ur-Rehman, M. F. Khan, I. Khan, H. Shareef & S. K. Marwat. Analgesic Activity of Carbazole Alkaloid from Murraya paniculata Linn. (Rutaceae). American-Eurasian Journal of Agricultural & Environmental Science 14 (3): 240-245 (2014).
- 24. Khalid, S., G. H. Rizwani, H. Yasin, R. Perveen, H. Abrar, H. Shareef, K. Fatima & M. Ahmed.

- Medicinal Importance of *Holoptelea Integrifolia* (Roxb).Planch Its Biological and Pharmacological Activities. *Natural Product Chemistry Research* 2(1): 124 (2013).
- Zahid, H., G. H. Rizwani, H. Shareef, M. Ahmed & B. Hina. Analgesic and antipyretic activities of Hibiscus schizopetalus (Mast.) Hook. International Journal of Pharmacy and Pharmaceutical Sciences 4(3): 218-221 (2012).
- Rizwani, G. H., S. Mahmud, H. Shareef, M. Ahmed & R. Perveen. Analgesic activity of various extracts of *Holoptelea integrifolia* (Roxb.)Planch leaves. *Pakistan Journal of pharmaceutical sciences*. 25(3): 629-632 (2012).
- Mumtaz, T., G. H. Rizwani & H. Shareef. Analgesic activities of crude ethanolic extract and various fractions of *Adansonia digitata* L. grown at the Sindh province of Pakistan. *Pakistan Journal of* pharmaceutical sciences. 30(5):1657-1663(2017).
- Prasad, S. & A. K. Tyagi, Ginger and Its Constituents: Role in Prevention and Treatment of Gastrointestinal Cancer. *Gastroenterology Research* and Practice (2015) 11 pages (2015).
- Salem, M. Z. M., M. EL-Hefny, M. Ramadan, R. Nasser, H. M. Ali, N. A. El-Shanhorey & H. O. Elansary. Medicinal and biological values of *Callistemon viminalis* extracts: History, current situation and prospects. *Asian Pacific Journal of Tropical Medicine*. 10(3): 229–237 (2017).
- Kumawat, G., M. Goyal, K. Mathur & S. K. Yadav. Citrullus lanatus: An Overview on Pharmacological Activities. *International Journal of Pharmaceutical* & *Biological Archives* 8 (1): 6 - 9 (2017).
- Tresper Chahal, K. K., K. Dhaiwal, A. Kumar, D. Kataria & N. Singla, Chemical composition of *Trachyspermum ammi* L. and its biological properties: A review. *Journal of Pharmacognosy* and *Phytochemistry*; 6(3): 131-140 (2017).
- 32. Hedge, I. C. *Nepeta adenophyta* Hedge (Labiatae), a New Species from Pakistan. *Pakistan Journal of Botany* 21(1): 195-196 (1989).
- Nahar, L. & Rokonuzzaman. Investigation of the Analgesic and Antioxidant Activity from an Ethanol Extract of Seeds of Sesamum indicum. Pakistan Journal of Biological Sciences, 12: 595-598(2009)
- Shareef, H., S. Mahmud, U. Farrukh, A. Aqeel H.R&. Ghazala. In vitro phytochemical analysis and antimicrobial activity of roots of Operculina turpethum L. *Inventi Impact: Ethan pharmacology*, 1(1): 50-53(2010)
- 35. Gautam GK, Vidhyasagar G, Das S and Dwivedi

- B: Comparative analgesic activity of selected medicinal plants from Indian origin. *Int J Pharm Sci Res.* 4(7):2726-2729(2013). doi: 10.13040/IJPSR. 0975-8232.4(7).2726-29
- 36. Rafieian-Kopaei, M. Medicinal plants and the human needs. *J Biol.*, 35: 635-9(2011).
- Hijazi, M. A., El-Mallah, A., Aboul-Ela, M., & Ellakany, A. Evaluation of Analgesic Activity of *Papaver libanoticum* Extract in Mice: Involvement of Opioids Receptors. *Evidence-based complementary and alternative medicine*. *eCAM*, (2017), 8935085. doi:10.1155/2017/8935085
- Yadav, N. K., Arya, R. K., Dev, K., Sharma, C., Hossain, Z., Meena, S., Singh, R. K. Alcoholic Extract of *Eclipta alba* Shows *In Vitro* Antioxidant and Anticancer Activity without Exhibiting Toxicological Effects. *Oxidative medicine and cellular longevity* (2017) 9094641. doi:10.1155/2017/9094641
- Sawant, M., Isaac J.C., Narayanan, S. Analgesic studies on total alkaloids and alcohol extracts of *Eclipta alba* (Linn.) Hassk. *Phytotherapy Research*. 18(2):111-3(2004).
- Xiao X, Wang X, Gui X, Chen L, Huang B. Natural Flavonoids as Promising Analgesic Candidates: A Systematic Review. *Chem .Bio.divers.* 13(11) (2016) 1427-1440. doi: 10.1002/cbdv.201600060. Epub 2016 Oct 27.
- 41. Waldiceu A. Verri Jr., Fabiana T.M.C. Vicentini, Marcela M. Baracat ,Sandra R. Georgetti, Renato D.R. Cardoso, Thiago M. Cunha,Sergio H. Ferreira, Fernando Q. Cunha, Maria J.V. Fonseca & Rubia C . Flavonoids as Anti-Inflammatory and Analgesic Drugs: Mechanisms of Action and Perspectives in the Development of Pharmaceutical Forms. *Studies* in Natural Products Chemistry. 36:297-330(2012).
- 42. Boadas-Vaello P., Vela, J.M., Verdu, E. New Pharmacological Approaches Using Polyphenols on the Physiopathology of Neuropathic Pain. *Curr Drug Targets*.; 18(2):160-173(2017). doi: 10.2174/1389450117666160527142423
- Nucci-Martins C., Martins D.F., Nascimento, L.F., Venzke, D., Oliveira, AS., Frederico, M.J., Silva, F.R., Brighente I.M., Pizzolatti, M.G., & Santos, A.R. Ameliorative potential of standardized fruit. Extract of Pterodon pubescens Benth on neuropathic pain in mice: Evidence for the mechanisms of action. *J Ethnopharmacol*. Dec 4;175:273-86(2015). doi: 10.1016/j. jep.2015.09.005. Epub 2015 Sep 18.
- 44. Adebayo, S. A., Dzoyem, J. P., Shai, L. J., & Eloff,

- J. N. The anti-inflammatory and antioxidant activity of 25 plant species used traditionally to treat pain in southern African. *BMC complementary and alternative medicine*, 15, 159 (2015).doi:10.1186/s12906-015-0669-5
- 45. Conforti F, Sosa S, Marreli M, Menichini M, Statti GA, Uzunov D, et al. In vivo anti-inflammatory and in vitro antioxidant activities of Mediterraean dietary plants. *Journal of Ethnopharmacology*. 116:144–51(2008) doi: 10.1016/j.jep.2007.11.015.
- 46. Buhrmann C., Mobasheri A., Busch F., Aldeinger C., Stahlmann R., Montaseri A., et al. Curcumin modulates nuclear factor kappa β (NF-Kβ)-mediated inflammation in human tenocytes in vitro; Role of the hosphatidylinositol 3-kinase/Akt pathway. *Journal of Biological Chemistry* . 286(32):28556–66(2011). doi: 10.1074/jbc.M111.256180.
- 47. Iwalewa E.O., McGaw L.J., Naidoo V., & Eloff J.N. Inflammation: the foundation of diseases and disorders. A review of phytomedicines of South

- African origin used to treat pain and inflammatory conditions. *African Journal of Biotechnology*. 6(25):2868–85(2007).
- Hodzic Z., Pasalic H., Memisevic, A., Srabovic, M., Saletovic, M., & Poljakovic M. The influence of total phenols content on antioxidant capacity in the whole grain extract. *Eurasian Journal of Science Research* 8(3):471–7(2009).
- Sadik C.H.D., Sies, H., & Schewe, T. Inhibition of 15-lipoxygenase by flavonoids: structure activity relation and mode of action. *Biochemical Pharmacology*. 65:773–81(2003). doi: 10.1016/S0006-2952(02)01621-0.
- 50. Lee, S., Lee, I., & Mar, W. Inhibition of inducible nitric oxide synthase and cycloxygenase-2 activity by 1, 2, 3, 4, 6-penta-O-galloyl-beta-D-glucose in murine macrophage cells. Archive of *Pharmaceutial Research*. 26:832–9(2003). doi: 10.1007/BF02980029.